

STATE WATER PROJECT CALIFORNIA AQUEDUCT





LAKE INLET







EAKE OUTLET INTO TREATMENT PLANT

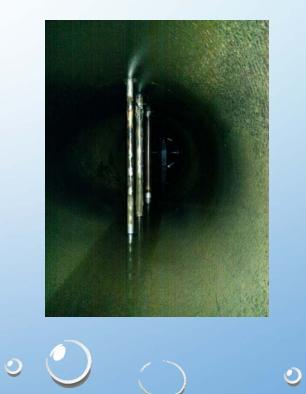


0



HEADWORKS CHEMICAL DIFFUSERS






CHEMICAL DIFFUSERS






RAW WATER CHANNEL AND FLOCCULATION BASINS





SEDIMENTATION BASINS





SETTLED WATER CHANNEL





SALT SILO





CLEAN SALT SILO



CHLORINE TANKS





WASHWATER RETURN BASINS






SLUDGE BASINS





LAKE OUTLET & EFFLUENT VAULTS



REPAIRS, FILTER 10 SURFACEWASH, 8 INCH PIPELINE





REPLACEMENT OF FILTER 7 (20 INCH) INFLUENT VALVE





REBUILD CHEMICAL SYSTEMS POTASSIUM PERMANGANATE





POTASSIUM PERMANGANATE BATCHING SYSTEM





FILTER AID SYSTEM





HYPOCHLORITE GENERATION MAINTENANCE






REPLACEMENTS OF TUBE ELEMENTS AND OIL
























WIND TURBINE CANOPY



WIND TURBINE CANOPY



WIND TURBINE GENERATOR



WIND TURBINE GENERATOR



GENERATOR



2 GRANULAR ACTIVATED CARBON REACTIVATIONS

